

Rob Wolaver, P.E. Senior Manager, Energy Resources

Outline



- Tri-State Background
- Tri-State Generation Mix
- Power Delivery
- Wholesale Electricity Markets

Tri-State Background



- Founded in 1952. 65th Anniversary Year
- Not-for-profit, cooperative wholesale power supplier owned by the 43 distribution cooperatives it serves
 - Diverse: Residential, Industrial, Irrigation, Tourism
- Serve >1.5 Million Customers (Rural & lower income)
- Generation & Purchased Power Portfolio
 - 4,000 MW including coal, gas, oil, wind, solar & hydro
- Transmission: > 5,500 Miles of 115, 230 & 345 kV
- Employees: 1,585

Tri-State 2016 Financial Data

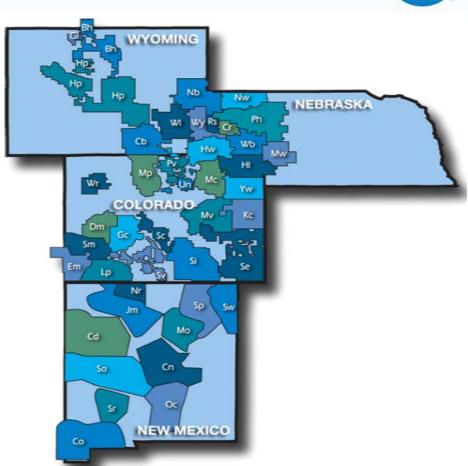


Revenue: \$1.4 Billion

Assets: \$4.9 Billion

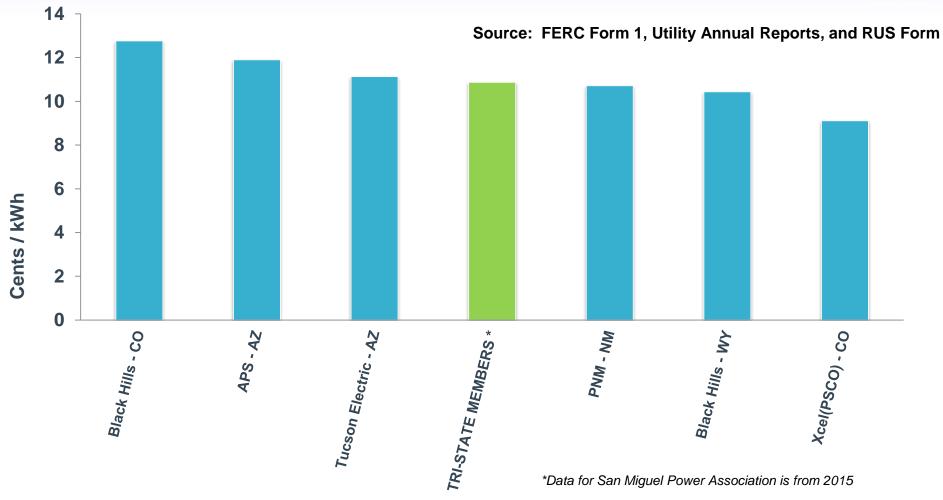
Liabilities: \$3.8 Billion

Equity: \$1.1 Billion

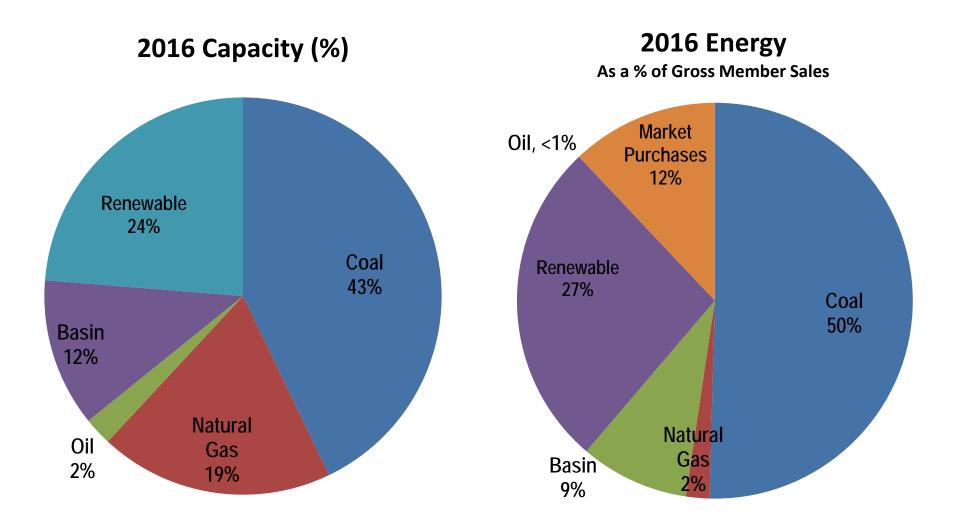


2016 Average Retail Rates



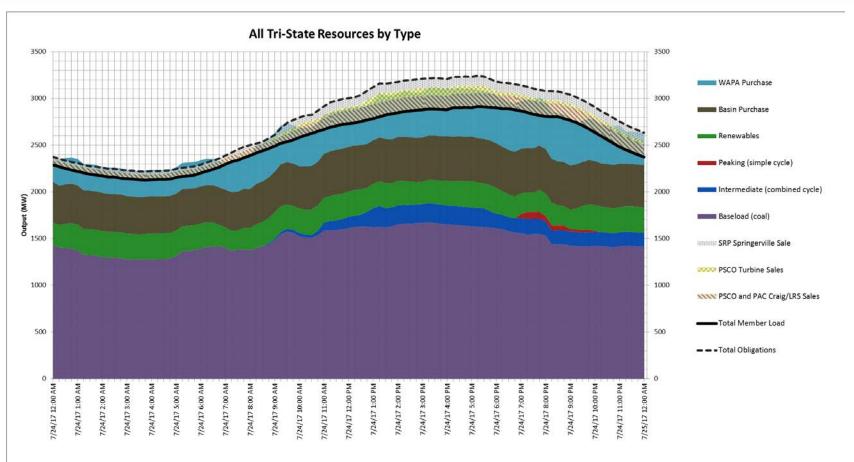


2016 Tri-State Resource Mix



July 25, 2017 Resource Mix

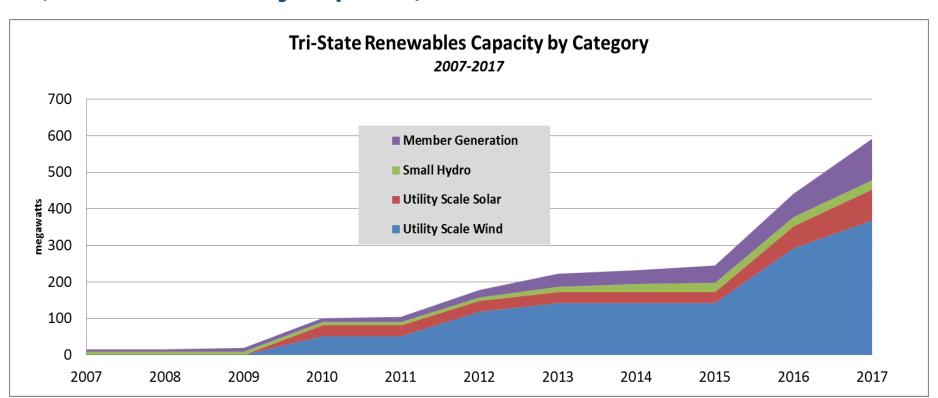




Growth of Tri-State and Member Renewable Generation

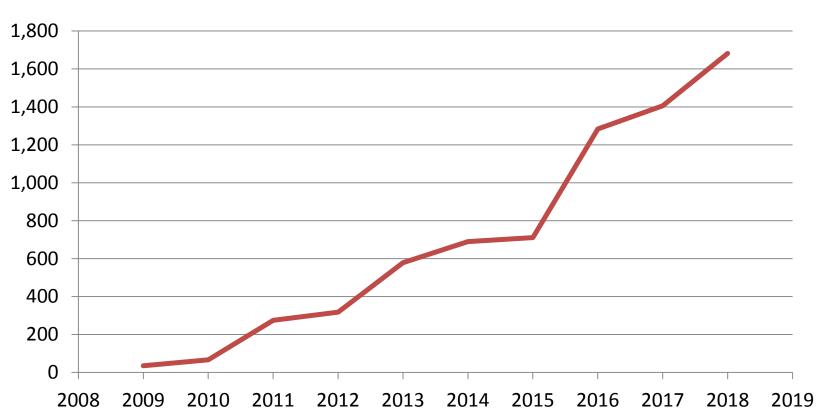


(Excludes WAPA Hydropower)



Growth in Tri-State Wind and Solar Energy Generation (GWH/Yr)





Alta Luna Solar Project



- 25 MWac
- Single-axis tracking
- Northeast of Deming, NM
- Completed January 2017
- 25 year PPA
- Annual output will serve approx.
 8,000 homes



Renewable Integration



 Wind and solar need to be supplemented and "backed-up" with conventional hydro, coal and gas generation

 Today, you cannot realistically replace coal 1:1 with intermittent renewables

 Battery or other storage technology could change this situation

Coal Retirements & Renewables



Three Announced Coal Unit Retirements

Employee and community transition

- Cost
 - Incremental cost of baseload generation is cheaper than variable renewables
 - Accelerated depreciation

Tri-State Federal Hydropower



- Two Purchased Power Agreements
 - Colorado River Storage Projects
 - Glen Canyon, Blue Mesa, Flaming Gorge, Elephant Butte
 - Loveland Area Projects
 - Mount Elbert, Yellowtail, Flatiron, Guernsey, Seminoe
- 2016 Data
 - \$82.4 Million Power Purchase Expense
 - Approximately 600 MW, 2,350 GWH/Yr
 - Served 15% of Tri-State Member Load

Renewable Generation Pricing Trends



 Price of new renewable generation is heavily impacted by federal tax credits

"Utility-Scale" Projects

Transmission is a major issue for wind

Wholesale Power Delivery



Generation, Transmission, Metering, Billing

Necessary Contracts and Structures

Generation / Load Balance



- Generation must balance customer load demand
- Electricity cannot be stored at grid-level volumes
- Power is scheduled
- Deliveries are coordinated among generators, transmission providers and load-serving entities
- 24 x 7 Operation
- Prepare for routine and upset conditions

Rules of the Road



- Federal Energy Regulatory Commission (FERC)
- North American Electric Reliability Council (NERC)
- Western Electricity Coordinating Council (WECC)
- New Mexico Public Regulation Commission (PRC)
- Balancing Authority (Public Service Company of New Mexico)
- National Electric Safety Code (NESC)

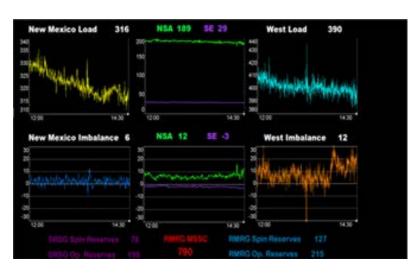





Power Scheduling



- 24/7 Staffing
- Technology
- Software
- Communications





Necessary Contracts and Structures



- Power Supply
 - Power Purchase Agreement
 - Generation Ownership
- Transmission
 - Network Integration Transmission Service Agreement (NITSA)
 - Ownership
- Load Serving Entity
 - Cooperative, Municipal, Investor-Owned Utility

Power Purchase Agreements



- Typical Terms and Conditions
 - Term and Termination
 - Price
 - Firmness
 - Credit Provisions / Security / Triggers
 - Point of Delivery / Point of Receipt
 - Load Forecasting
 - Metering
 - Dispute Resolution
 - Rollover / Extension
 - Default and Remedies

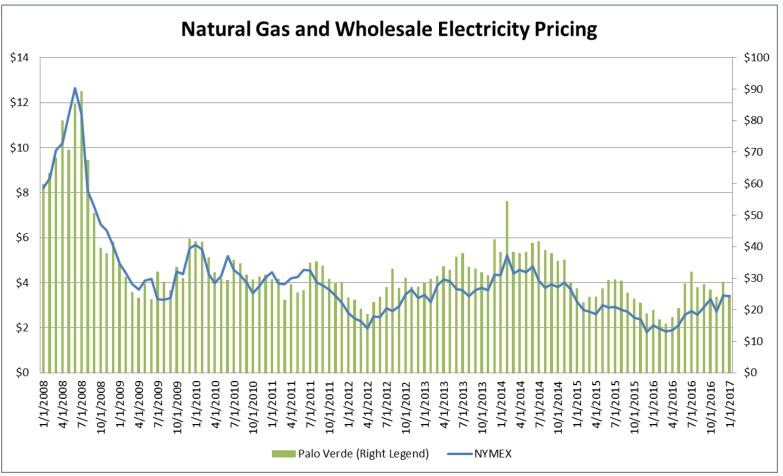
Transmission Service Contracts



- Application for Service
 - Identify Load and Generators
- Study Process to Establish Availability or Required Upgrades
- Establish NITSA
- Establish Network Operating Agreement
- Ancillary Services
 - Voltage Support, Reserves, System Dispatch, Energy Imbalance, Regulation and Frequency Response

Natural Gas (Left Axis, Blue Line, \$/MMBTU) Wholesale Electricity (Right Axis, Green Bars \$/MWH)





Sample Economics of Alternate Supply

<u>Service</u>	Estimated Cost \$/MWh
Market Price of Block Power (PV ATC 2018-23)	\$30
Shaped Power + Ancillary Services	\$5
Upstream Transmission (El Paso \$5 or PNM \$7.50)	\$6
Tri-State Transmission	\$9
Socorro Distribution (?)	\$5
Supplier Margin	<u>\$5</u>
Estimated Delivered Cost To Socorro Meter	\$60

Distribution Functions

Equipment Procurement, Warehousing, Spares Replacements

Transformers

Wire

Meters

Poles

Line Crews – Training, Specialized Equipment Metering, Billing, Collections, Budgeting, Accounting Rate-Making, PRC Filings, Reporting

Emergency Response

Maintenance, Construction, Interconnections, ROW

Looking to the Future



- Organized Markets
 - Southwest Power Pool (SPP)
 - California Independent System Operator (CALISO)
- Distributed Generation

Energy Storage

Carbon Regulation

